## **NYSSMA Level I Vocal Sight-Reading**

Mr. Baur

**Commack Road Elementary School** 


A few things to remember:

- $\blacktriangleright$  *Do* will be either F or C.
- > Almost always, the example will begin on *Do* and end on *Do*.
- > The exercise will be between *Do* and *So*.
- > All notes will move by step. There will be NO SKIPS.
- > The only types of notes will be quarter ( $\frac{1}{2}$ ) and half ( $\frac{1}{2}$ ) notes.
- > There will be NO rests.
- > The only time signature will be  $\frac{4}{4}$


Example 1:



Example 2:







**Example 4:** 






Example 5:







Example 7:







Example 8:



Example 9:



Example 10:



## Example 11:





Example 12:



